







1

Financial Highlights

Pg. 4

2

Free Cash Flow and Working Capital

Pg. 8

3

Backlog

Pg. 10

4

Awarded Projects

Pg. 12

5

Recent Developments

Pg. 14

6

Sustainability and HSE

Pg. 17



Financial Highlights

FY 2024

NMDC Energy reported robust financial results, reflecting its sustained strong operational performance and strategic expansion into new projects, both locally and internationally.

This demonstrates the company's ability to consistently enhance shareholder value and maintain its leadership role in driving key EPC projects with seamless operational excellence.

Revenue



AED 14,440 mn

82% increase (YOY)

Net Profit



AED 1,406 mn

80% increase (YOY)

Gross Profit



EBITDA



Total Assets



AED 1,797 mn

57% increase (YOY)

AED 1,776 mn

86% increase (YOY)

AED 16.5 bn

27% increase (YOY)



Total Equity



Free Cash Flow



Working Capital



AED 5,219 mn

AED 2,226 mn

AED (1,653 mn)*

*Current assets - current liabilities (excluding cash and debt)

Earning per Share



AED 0.62

Secured Backlog



AED 50.4 bn

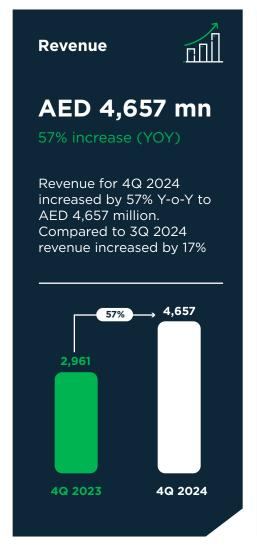
New Projects Awarded (FY2024)



c. AED 16 bn

Financial Results

4Q 2024









Financial Results







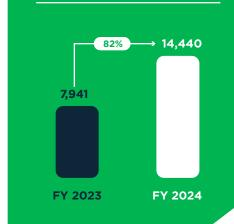
Revenue



AED 14,440 mn

82% increase (YOY)

Revenue increased by 82% in FY2024 to AED 14,440 million




EBITDA



AED 1,776 mn

86% increase (YOY)

EBITDA increased by 86% in FY2024 to AED 1,776 million



Net Profit



AED 1,406 mn

80% increase (YOY)

Net Profit increased by 80% in FY2024 to AED 1,406 million



Backlog

AED 50.4 bn

As of 31 December 2024, the secured backlog stood at approximately **AED 50.4 billion**, reflecting a robust level of secured revenue.





Free Cash Flow and Working Capital

Free Cash Flow

Free cash flow in 4Q 2024 was driven by higher cash generated from operations during the quarter. In FY 2024 free cash flows have increased by 41% given the significant increase in business operations, lower capex and favorable working capital management.



AED MILLION

	4Q 24	4Q 23	FY 24	FY 23
Cash from Operations	1,739	1,403	2,836	2,224
Capital Expenditures	(305)	(142)	(610)	(645)
Free Cash Flow	1,434	1,261	2,226	1,579



Working Capital

Net working capital continued to remain negative as at 31 December 2024 largely driven by increased focus on collections which led to a reduction in debtor days and advances from customers. On an overall basis the business continues to operate with a healthy position from a working capital cycle perspective despite significant growth in operations.

AED MILLION



	31 Dec 2024	31 Dec 2023
Inventories	250	236
Trade & Receivables	5,032	3,175
Contract Assets	3,106	2,209
Other Current Assets	12	1,041
Trade & Other Payables	(8,745)	(6,028)
Contract Liabilities	(937)	(141)
Other Current Liabilities	(371)	(851)
Net Working Capital	(1,653)	(359)

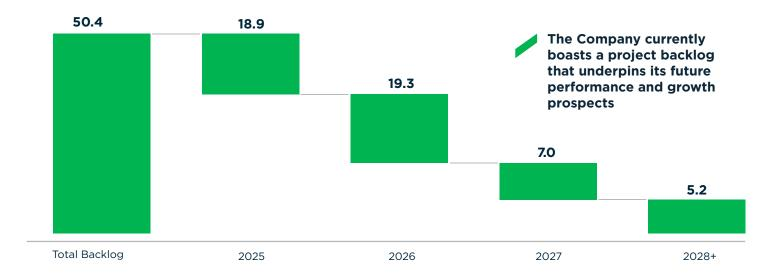






Backlog

Expected backlog unwinding (AED billion)



As at 31 December 2024, the Company's secured projects backlog stood at AED 50.4 billion, reflecting a strong pipeline of future projects and secured revenues. Total order intake for the FY2024 amounted to AED 16 billion*, highlighting continued client confidence in the Company's capabilities.

As at 31 December 2024, the Company has identified potential projects in the pipeline amounting to AED 59 billion.



Secured Backlog

^{*}This excludes Taipower project amounting to AED 4.2 bn which was signed in early January 2025.



Awarded Projects

Key Awards

Lower Zakum AED 2.4 bn

EPC Works for L TOP Project-1 Lower Zakum Habshan Upper Recovery and Lekhwair + 20 MBD Early Involvement Project.

Lower Zakum AED 8.8 bn

EPC Works for Lower Zakum L TDP-1 EPS-2 and PDP Project


Ruwais LNG AED 4.0 bn

Engineering, Procurement and Construction works of the lower-carbon Ruwais LNG Project.

Estidama AED 0.6 bn

Estidama - Sales Gas Pipeline Network Enhancement New Additional Gas Pipelines and Associated Facilities Inside Abu Dhabi Emirate for EPC Works Package 6 - from Sweihan to Al Shuwaib.







Recent Developments



Key Developments

Taiwan Pipeline Project

In January 2025, NMDC Energy was awarded a massive project from Taiwan Power Company (Taipower), valued at USD 1.14 billion. The EPC contract for Taiwan subsea gas pipeline project, is a strategic contract for pipeline installation, shore approach works and dredging for the Tung-Hsiao Power Plant 2nd stage renewal project.

NMDC Energy will design, construct and install 111 km of linear pipeline at depths ranging from 10 metres to 55 metres. this Award reinforces NMDC Energy's strategy to expand geographically into high-potential markets and reiterates its support and contribution to renewable energy initiatives.





KSA Yard Inauguration

NMDC Energy has inaugurated its state-of-the-art fabrication yard in Ras Al Khair Special Economic Zone in Saudi Arabia, with investment value of AED 200 million. The 400,000 sqm state-of-the-art yard will provide offshore facilities fabrication as well as onshore modularization.

This includes the construction of offshore facilities, structures, design and assembly of modular (prefabricated) units onshore, with annual production capacity of 40,000 tons.

2024: Insights



Achievements & Highlights

Successful Energy IPO



Projects Awarded



- Listing on 11 Sep 2024
- 31 times oversubscribed
- 4 mega projects Awarded
- AED 15+ bn

Geographic Expansion



Downstream



- Taiwan Project award
- Ruwais LNG Award

Offshore Wind



Modular Fabrication



- Floating Vessel Tender



- Launched Wind Strategy Modular fabrication yard
 - 180,000 m2

Strengthening **Current market**



AI & Tech Initiatives



- 70% increase in Yard Capacity
- KSA yard development
- 100% Increase in Engineering manpower
- 100% Vessels Utilization
- Smart Al Agents
- Connected Workforce
- 360 Al Cameras
- Blind Spot Detector
- Al Safety Analyzer
- Safeen Green

Operational Excellence



- MIITE Quality Standards
- Industry 4.0 Digital Leader
- British Safety Award with distinction
- Rospa Safety Award
- ESG AA Rating, Leader
- Yard Modernization Award
- EPC Contractor of the Year 2023

2025

A Year to Thrive and Inspire

- **Client centric** approach
- Shaping the **Energy Eco System**
- Exceed **Expectations**
- **Empower People**
- Redefining **Excellence**
- 100% **HSE & Quality**





Sustainability and **Health, Safety & Environment**

Sustainability

MSCI Rating



We are proud to announce that NMDC Group, the majority shareholder of NMDC Energy, achieved an MSCI AA ESG rating, (fully supported by NMDC Energy) which reflects the group's commitment to sustainability. As a leader in this field, The Group is striving for excellence and aims to attain an AAA rating.

MSCI (#)









Emission Inventory




We have updated our emissions inventory to enhance the accuracy of our emissions assessment. These insights enable us to focus on minimizing emissions in our operations (Scope 1 and 2) as well as those of our suppliers (Scope 3).

ESG Strategy



To further optimize our sustainability performance, we have developed a comprehensive strategy built on five pillars (two environmental, two social, and one governance). This strategy encompasses a number of initiatives to enhance our overall performance.





Sustainability and Health, Safety & Environment



Disclaimer

This document includes forward-looking statements. The forward-looking statements contained in this document speak only as of the date of this document. These forward-looking statements involve known and unknown risks and uncertainties, many of which are beyond the control of NMDC Energy (the Company) and all of which are based on current beliefs and expectations about future events. Forward-looking statements are sometimes identified by the use of forward-looking terminology such as "believe", "expects", "may", "could", "should", "shall", "risk", "intends", "estimates", "aims", "plans", "predicts", "continues", "assumes", "positioned" or "anticipates" or the negative thereof, other variations thereon or comparable terminology. These forward-looking statements include all matters that are not historical facts. They appear in a number of places throughout this document and include statements regarding intentions, beliefs and current expectations concerning, among other things, results of operations, financial standing, liquidity, prospects, growth, strategies, and dividend policy and the industry in which the Company operates.

These forward-looking statements and other statements contained in this document regarding matters that are not historical facts as of the date of this document involve predictions. No assurance can be given that such future results will be achieved. There is no obligation or undertaking to update these forward-looking statements contained in this document to reflect any change in the expectations or any change in events, conditions, or circumstances on which such statements are based unless required to do so: (i) as a result of an important change with respect to a material point in this document; or (ii) by applicable laws of the UAE.

Actual events or results may difer materially as a result of risks and uncertainties that the Company faces. Such risks and uncertainties could cause actual results to vary materially from the future results indicated, expressed, or implied in such forward-looking statements.

Investor Relations

Hanzada Nessim

Group Head of Investor Relation & Financial Communications hanzada.nessim@nmdc-group.com

Email

shaima.ali@nmdc-group.com ir@nmdc-group.com

Address

24th floor, Nation Towers Offices Abu Dhabi

Phone

+971 2 566 4316



